Trunk Diseases in Grapes

NC STATE UNIVERSITY

Mark Hoffmann NCSU, Department of Horticultural Science

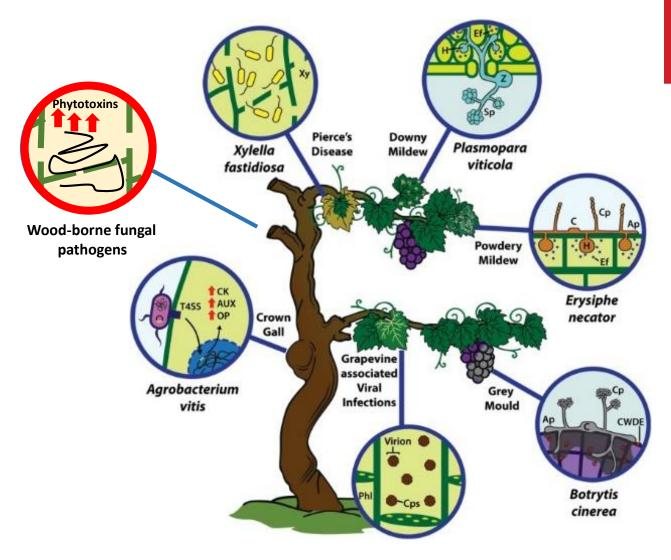
Small Fruits Extension Specialist

Email: mark.hoffmann@ncsu.edu

Phone: (919) 352-8006







Armijo et al. (2016): Grapevine Pathogenic Microorganisms: Understanding Infection Strategies and Host Response Scenarios. Front. Plant Sci. 2016, 7:382.



Grapevine Trunk Diseases (GTDs)

Biology and Complexity of GTDs.
Identification of GTDs.
Damage Potential of GTDs.
Prevention and Management of GTDs.



SCALE: 1 (most important) - 5 (not important): How important are trunk diseases to you?





	Trunk Diseases
Type of Pathogen	Fungal
Lethal to vine	Yes
Plant Age	Mature; young (ESCA)
Resistance/Tolerance	Not found
Can come with nursery stock?	Yes
Transmitted?	Open wounds, Rain, Pruning Tools
Systemic	No
Severity in NC	?




GTDs = Complex Diseases



Eutypa Dieback

- Esca Disease Complex ('Petri Disease')
- Botryosphaeria Dieback

NC STATE UNIVERSITY



Mondello et al. (2018): Grapevine trunk diseases: A review of fifteen years of trials for their control with chemicals and biocontrol agents. Plant Disease 102:1189-1217.

Grapevine Trunk Diseases Eutypa Dieback

NC STATE UNIVERSITY

- Main organism: Eutypa lata
- Other organisms described in association with Eutypa Dieback
- Common in areas with more than 10 Inches of rainfall/year (Yadkinville: 45 Inches/year; Hendersonville: 55 Inches/year)
- Often associated with stunted growth and dead arms





Grapevine Trunk Diseases Bortyospheria Dieback



• 21 different species of Bortyopsphaeia

Many other fungi as well.

- Wood Symptoms
- Sudden death
- Apoplexy!





Grapevine Trunk Diseases ESCA Disease Complex

NC STATE UNIVERSITY

- Main organisms: Phaeomoniella chlamydospora (PC); Phaeoacromonium aleophilum (PA);
- Many other fungi are described in association ESCA
- PC spore liberation → linked to rainfall; PA spore liberation → not linked to rainfall




Grapevine Trunk Diseases ESCA Disease Complex



- Brown Wood Streaking
- Petri Disease
- Young Esca
- Esca (Leafstipe)
- Esca Proper

- Wood Symptoms
- Sudden death
- Stunned growth, leaf chlorosis
- Black Measels
- Tiger Stripes
- Apoplexy!



Grapevine Trunk Diseases ESCA Disease Complex





Mondello et al. (2018): Grapevine trunk diseases: A review of fifteen years of trials for their control with chemicals and biocontrol agents. Plant Disease 102:1189-1217.



NC STATE UNIVERSITY



Bertsch et al. (2013): Grapevine trunk diseases: complex and still poorly understood. Plant Pathology 62,243-265.

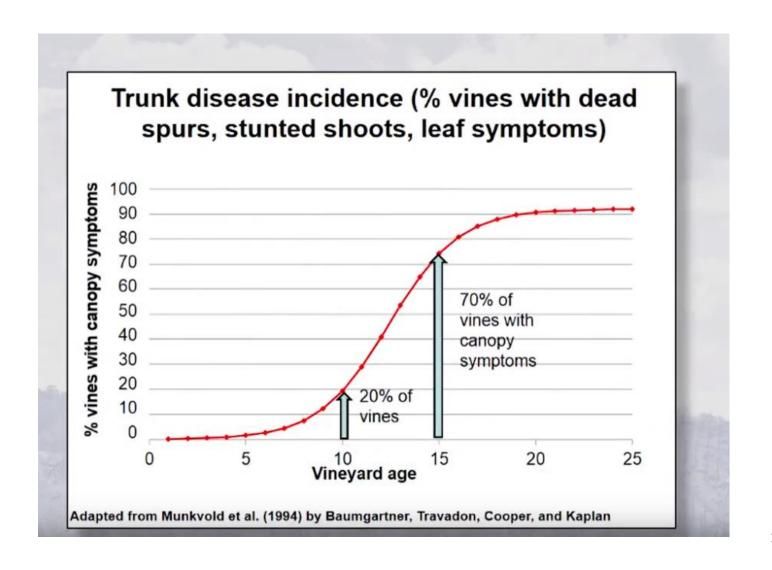
Grapevine Trunk Diseases Effects



- Reduced Growth
- Dieback / Death of Vine
- Reduces time span of a vineyard
- Dead Arm
- Reduced Yield

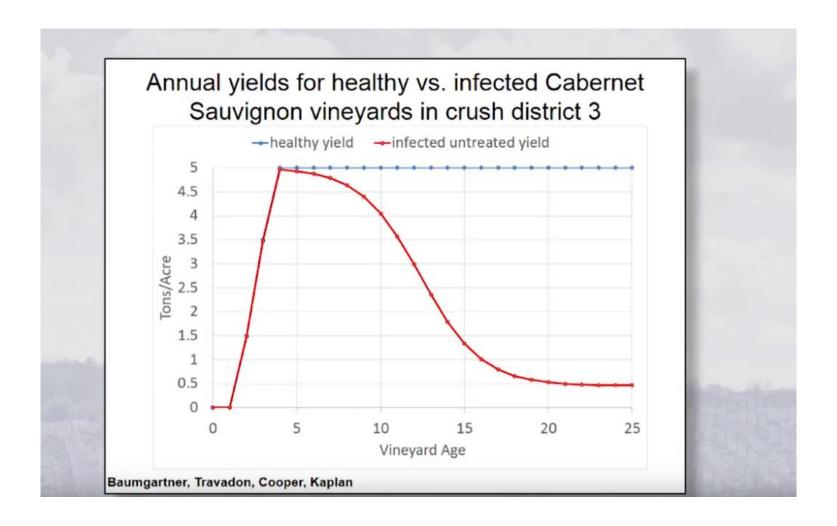
Often Dead Arm Disease Management starts too late!





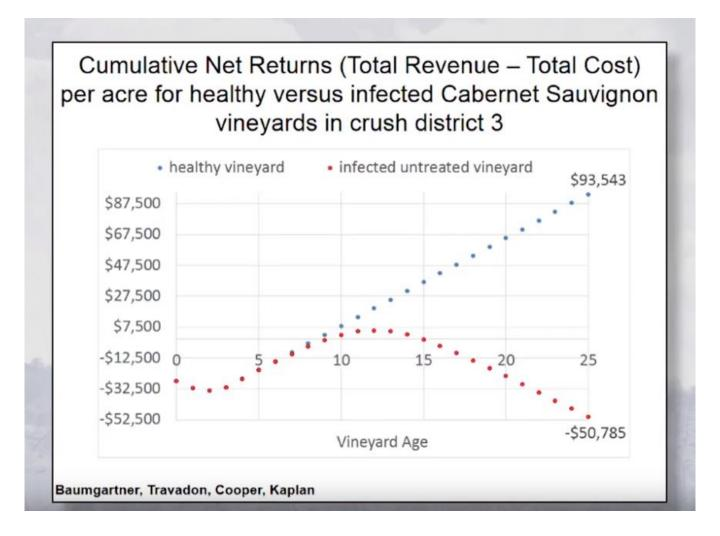
Often Dead Arm Disease Management starts too late!





Often Dead Arm Disease Management starts too late!





Grapevine Trunk Diseases Latency is a problem



vineyard:

High latency period
Symptoms not always evident
Cultural methods and climate
GTD pathogens presence in other hosts



Unaware of GTD spread
Loss of yield quality and quantity
Death/Dieback

nursery:

High latency period
Asymptomatic plants in production process;
High contamination risk;



Economic loss (unsellable material)
GTD asymptomatic plants

In North Carolina specific: No access to detection and assessment services

MOTHER FIELD





- Pruning wound protection: chemicals and/or BCA*
- Cultural practices: irrigation & trellising
- Weed control
- Sanitation: removal of trimming debris
- Correct treatment and handling of harvested cuttings

NURSERY PROCESS



- Cleaning of hydration tanks: frequently during the season, and at the start and end of the season.
- · Reduction of the cutting hydration period
- · Application of chemicals and/or BCA



Gramaje et al. (2018): Managing **Grapevine Trunk Diseases With**

and Future

Prospects: Plant

Disease 102:12-39.

Respect to Etiology and Epidemiology: **Current Strategies**

- Cleaning of bins, boxes or crates before use in this phase
- · Cleaning of cold storage room/s
- Application of chemicals and/or BCA: as a dip for cuttings before storage



- · Disinfect pruning shears regularly
- Application of chemicals and/or BCA: as a dip for cuttings after disbudding



- HWT* prior to grafting
- · Disinfect grafting machines regularly
- Application of chemicals and/or BCA: as a dip for vines after grafting



- Use moderate temperature for callusing and rooting
- · Disinfect callusing rooms regularly
- Application of chemicals and/or BCA

NURSERY FIELD



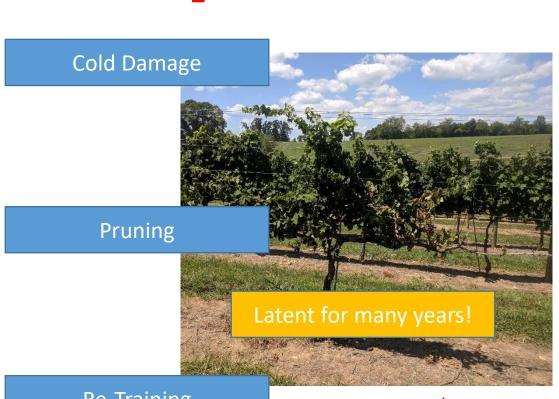
- · Application of BCA directly to soil
- Weed control

- Application of chemicals and/or BCA: as a dip for one-year-old vines before storage as well as before dispatch
 - HWT of dormant nursery plants prior to dispatch

NC STATE UNIVERSITY

Grapevine Trunk Diseases Problems: understand your enemy!





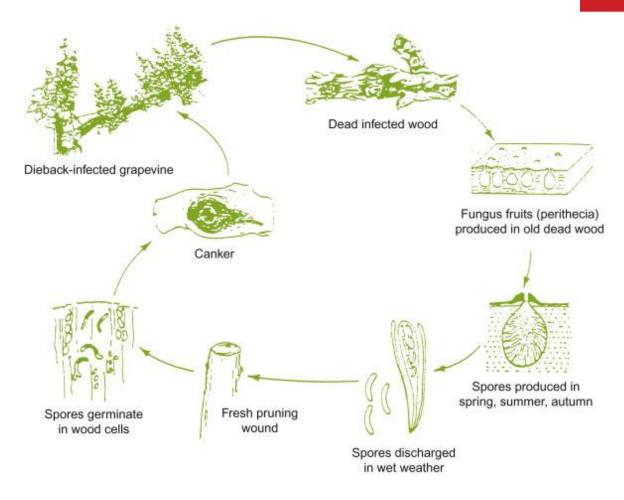
Latent for many years!

Re-Training

Environment (other hosts)

Weather (Rain, Humidity)

NC STATE UNIVERSITY



Jackson 2014. Vineyard Practice, Wine Science (Fourth Edition).





General rules:

(1) Start Early(2) Stay on top of things(3) Plan ahead



Start Early:

- Don't accept nursery material with bad grafting units!!!
- Establish a personal Relationship with your nursery!!
- Ask questions about trunk disease management in nursery



Stay on top of things

- Monitor vines from the very beginning
- Especially after Cold Damage!!!
- Retrain rather than leave old wood
- Don't allow cordons to establish dead areas
- Use Topsin, VitiSeal, B-Lock



Plan ahead

- Retraining can be planned!
- Order plants early!!!
- Train your crew
- Talk to Extension!!! We help!





Integrated Management Practices:

Prevention
Sanitation
Pruning (Cane vs. Spur)
Control (Chemical)



- Having good soil drainage
 - Double Pruning
- Sanitize, remove infected wood after pruning
 - Pruning wound protectants




Pruning!

- Double Prune: Leave a long spure/cane and come back shortly before bud break and prune again.
- Think about cane vs. spur pruning systems




Pruning Wound Protectants!



0.75-1.5 lbs/A



Pruning Wound Protectants!



- 4 oz/A in 33 gpa
- 5 oz/A in 42 gpa
- 6 oz/A in 50 gpa
- Spray soon after pruning.
- 1-2 weeks of protection (if it doesn't rain!!!)
- REI 24hrs.
- Can be sprayed with standard vineyard sprayer



Pruning Wound Protectants!



B-Lock

- Paint!
- 5% Boric Acid
- Apply on fresh pruning wounds
- NOT a Fungicide!
- Physical Barrier



Pruning Wound Protectants!



VitiSeal

- Is also a barrier
- Is organic
- Can be Tank mixed

Contact Viti Seal Corporate 3251 Third Street San Diego, CA 92103 619-239-0321, info@vitiseal.com



Prevention! Retrain a trunk!



- Cut back the healthy looking wood as well
- NO COSMETIC SURGERY!
- Train your crew!
- ONLY cut in dormant season!
- Take the wood out of the vineyard



Prevention! Retrain the whole vine (scion)!



- PRetrain a sucker (1-2 years)
- NO COSMETIC SURGERY!
- Cut out the old vine until you don't see the pie canker
- Make sure you use plenty wound protectant and often



Grapevine Trunk Diseases Conclusions



GOOD DEADARM MANAGEMENT:

Vineyard Economic Sustainablilty
Guarantees the longevity of a vineyard
Lower Labor Costs eventually

On a scale from 1 (very) - 5 (not), how important are trunk diseases for you?

Thank you!



Thank you for your attention

NCSU
Department of Horticultural Science
2721 Founders Drive (Kilgore Hall), Room 258
Raleigh, 27695 NC

cell (919) 352 8006

Email: mark.hoffmann@ncsu.edu https://smallfruits.cals.ncsu.edu

